EVENING ROUNDUP

A Daily Evening Report on Bullion, Base Metals and Energy Commodities

Thursday, March 28, 2024



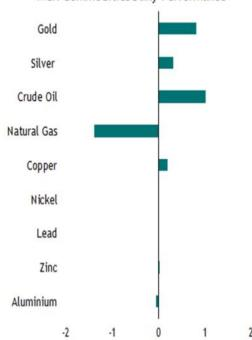
- Gold remain choppy today as the market grew cautious ahead of the release of key economic numbers from U.S. later this week.
- U.S. consumer confidence in March remained relatively stable at 104.7, just a slight dip from February's reading of 104.8. The data suggests that the consumers outlook on economy in the near future looks feeble.
- Crude futures traded higher on Thursday morning as official data showed smaller increase in inventories in the US than the rise forecast by the industry body American Petroleum Institute (API).
- OPEC+ is unlikely to make any oil output policy changes until a full ministerial gathering in June, and no changes to the current policy is expected in the next week's meeting.
- Meanwhile, Russia's government has reportedly ordered companies to reduce oil output in the second quarter to ensure they meet a production target of 9 million bpd by the end of June in line with its pledges to OPEC+.
- NYMEX natural gas futures fell to a three and a half year low on forecasts for milder weather and less heating demand over the next two weeks than previously expected and ample amounts of gas in storage.
- The global refined copper market showed a 84,000 metric tons surplus in January, compared with a 27,000 metric tons surplus in December, the International Copper Study Group (ICSG) said. World refined copper output in January was 2.37 million metric tons, while consumption was 2.29 million metric tons.
- Indonesian copper miner PT Amman Mineral International is targeting production of 833,000 dry metric tons of copper concentrate in 2024 an increase about 54% from last year's output.
- Zinc prices experienced downward pressure on major global platforms due to subdued demand from the steel sector.

Events In Focus	Priority	
US GDP - Q4 2023 - Second Estimate @ 6:00pm	Very High	
U.S. EIA Natural Gas Storage data @ 8:00pm	Very High	
US Weekly Jobless Claims @ 6:00pm	High	

International Commodity Prices

Commodity	Rate	%.Chg.
Gold Spot (\$/oz)	2210.4519	0.75
Silver Spot (\$/oz)	24.6988	0.14
NYMEX Crude (\$/bbl)	82.09	0.91
NYMEX NG (\$/mmBtu)	1.696	-1.28
SHFE Copper (CNY/T)	72380	0.64
SHFE Nickel (CNY/T)	130180	0.1
SHFE Lead (CNY/T)	16450	1.45
SHFE Zinc (CNY/T)	20870	0.19
SHFE Aluminium (CNY/T)	19455	0.23

MCX Commodities Daily Performance



Commodity	Last	%.Chg.
Gold (Rs/10grams)	66956	0.89
Silver (Rs/1kilogram)	74885	0.3
Crude Oil (Rs/barrel)	6846	1.03
Natural Gas (Rs/mmBtu)	142.3	-1.45
Copper (Rs/Kilogram)	760.80	0.23
Nickel (Rs/Kilogram)	0	0
Lead (Rs/Kilogram)	177.25	0.03
Zinc (Rs/Kilogram)	216.70	-0.02
Aluminium (Rs/Kilogram)	207.85	0.02

*Prices of most active Commodity futures contracts





BULLION

Gold Mini MCX Apr Technical Levels

Technical Levels			
R 3	68810/69360		
R 2	67700/68250		
R 1	66820/67140		
Turnaround	66270		
S 1	65940/65390		
S 2	65070/64750		
S 3	64420/64100		



Technical View



Mild positivity still expected. Whereas, dip below 65700 region may induce mild weakness.

Silver Mini MCX Apr

- Ahi		
Technical Levels		
R 3	76820/77230	
R 2	76020/76420	
R 1	75150/75610	
Turnaround	74740	
S 1	74280/73870	
S 2	73410/72940	
S 3	72470/72010	



Technical View



Choppy trades expected the day. Whereas a direct drop below 74250 region may induce weakness.



ENERGY

Crude Oil MCX Apr **Technical Levels R** 3 7200/7370 **R 2** 7040/7120 R 1 6890/6960 **Turnaround** 6810 S 1 6740/6650 S 2 6590/6520 S 3 6450/6310



Technical View



Prices may appear firmer if rebounds sustain above 6810 region. Whereas, a voluminous dip below 6690 may be an early sign of weakness.

Natural Gas MCX Apr Technical Levels R 3 200.6/224.2 R 2 177/188.8 R 1 154.7/165.2 Turnaround 143 S 1 132.4/120.6 S 2 110.1/99.6

89.1/68.1



Technical View



S 3

Range bound moves with mild negative bias expected. Consistent trades above 154 may boost upward momentum.

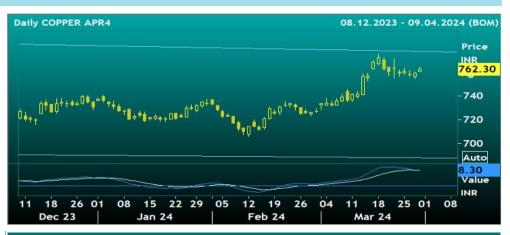


S 3

BASE METALS

Copper MCX Apr Technical Levels R 3 788.3/794.4 R 2 776.3/782.3 R 1 766.1/770.2 Turnaround 760 S 1 756/749.9 S 2 745.8/741.7

737.6/733.5

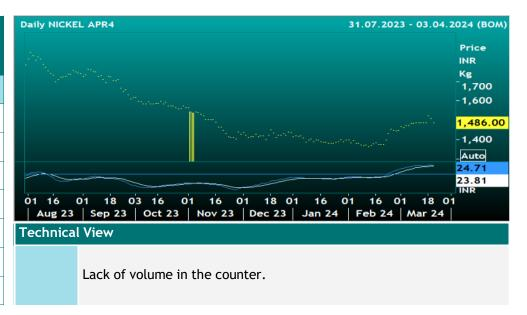


Technical View

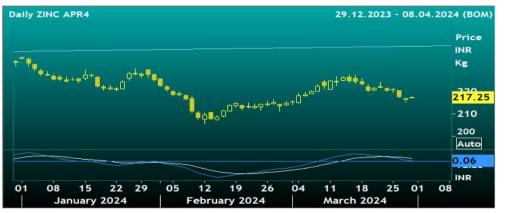


Rebound above 762 region may strengthen the prices, while corrective dip below 754 region may extend weakness as well.

Nickel MCX Apr			
Technical Levels			
R 3	1800		
R 2	1640		
R 1	1510		
Turnaround	1460		
S 1	1380		
S 2	1300		
S 3	1200		



Zinc MCX Apr			
Technical Levels			
R 3	231.4/233.9		
R 2	226.3/228.9		
R 1	220.3/223.8		
Turnaround	218		
S 1	214.2/211.7		
S 2	208.2/204.7		
S 3	201.1/197.6		



Technical View

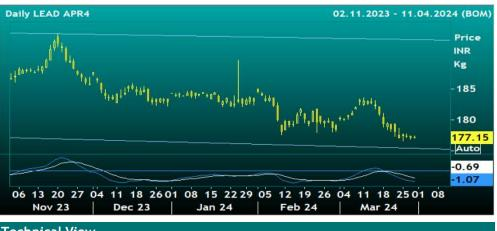


Weakness expected to prevail in the counter for the current session. Meanwhile, holding any of the support may induce rebounds.



BASE METALS

Lead MCX Apr **Technical Levels** R 3 179.8/180.3 R 2 178.8/179.3 R 1 177.6/178.3 **Turnaround** 177 S 1 176.5/176 S 2 175.3/174.7 S 3 174/173.4



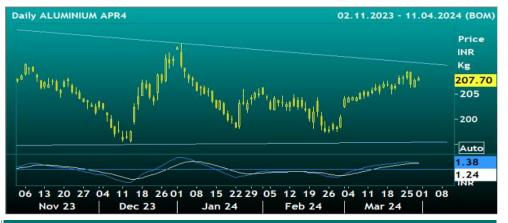
Technical View



Extended dip below 176.70 region can induce further weakness . Rebounds may strengthen above 178.70.

Aluminium MCX Apr

Apr		
Technical Levels		
R 3	215.6/217.2	
R 2	212.6/214.1	
R 1	209.4/211	
Turnaround	208	
S 1	206.2/204.6	
S 2	203/201.3	
S 3	199.6/198	



Technical View



Consistent trades below Rs 206 may see extension of weakness. Else, recovery rallies expected.



Bullish Sentiments



Neutral/Sideways



Bearish Sentiments



Mild Bullish Sentiments



Mild Bearish Sentiments

S1/S2/S3 -Support level - Price points where buying pressure thought to be strong enough to counter selling pressure.

R1/R2/R3 -Resistance level - - Price points where selling pressure thought to be strong enough to counter buying pressure.





ECONOMIC CALENDAR

Time	Country	Importance	Data/Events	Actual	Forecast	Previous
	Monday, 25 March					
	India Holiday - Holi (MCX Evening Session Starts at 5pm)					
19:30	United States	High	New Home Sales-Units	0.662M	0.680M	0.661M
19:30	United States	Moderate	New Home Sales Chg MM	-0.3%		1.5%
			Tuesday, 26 March			
18:00	United States	Moderate	Durable Goods	1.4%	1.1%	-6.2%
19:30	United States	High	Consumer Confidence	104.7	107.0	106.7
			Wednesday, 27 March			
07:00	China	High	Industrial profit YTD		10.2%	-2.3%
15:30	Euro Zone	Moderate	Consumer Confidence Final	-14.9	-14.9	-14.9
20:00	United States	Very High	EIA Weekly Crude Stock	3.165M	-1.275M	-1.952M
20:00	United States	Very High	EIA Weekly Distillate Stock	-1.185M	0.518M	0.624M
20:00	United States	Very High	EIA Weekly Gasoline Stock	1.299M	-1.650M	-3.310M
			Thursday, 28 March			
18:00	United States	Very High	GDP Q4 2023 - 2nd Estimate		3.2%	3.2%
18:00	United States	High	Initial Jobless Claim		212k	210k
18:00	United States	High	Continuing Jobless Claim		1.815M	1.807M
20:00	United States	Very High	EIA-Natural Gas Chg Bcf		-28B	7B
			Friday, 29 March			
			India and US Markets will be Cl	osed on acc	ount of Good F	riday.
18:00	United States	High	Personal Income MM		0.4%	1.0%
18:00	United States	High	Consumption, Adjusted MM		0.4%	0.2%
18:00	United States	Moderate	Core PCE Price Index MM		0.3%	0.4%
18:00	United States	Moderate	Core PCE Price Index YY		2.8%	2.8%
18:00	United States	Moderate	Adv Goods Trade Balance			-90.51B
18:00	United States	Moderate	Wholesale Inventories Adv			-0.3%
21:00	United States	High	Fed Chair Jerome Powell participates in a moderated discussion at the Federal Reserve Bank of San Francisco "Macroeconomics and Monetary Policy Conference".			





GENERAL DISCLOSURES & DISCLAIMERS:

CERTIFICATION

I, Anu V Pai, an employee of Geojit Financial Services Limited, a public listed Company with Corporate Identification Number (CIN): L67120KL1994PLC008403 and SEBI Registration Number - Research Entity: INH200000345, having its registered office at 11th Floor, 34/659 - P, Civil Line Road, Padivattom, Kochi - 682024, Kerala, India (hereinafter referred to as "GFSL") and author of this report, hereby certify that all the views expressed in this research report (report) reflect my personal views about any or all of the subject issuer or securities/ commodities.

DISCLAIMER

This report has been prepared by GFSL and the report & its contents are the exclusive property of GFSL and the recipient cannot tamper with the report or its contents in any manner and the said report, shall in no case, be further distributed to any third party for commercial use, with or without consideration.

GFSL has taken steps to ensure that facts in this report are based on reliable information but cannot testify, nor make any representation or warranty, express or implied, to the accuracy, contents or data contained within this report. It is hereby confirmed that wherever GFSL has employed a rating system in this report, the rating system has been clearly defined including the time horizon and benchmarks on which the rating is based.

Descriptions of any Commodity or Commodities mentioned herein are not intended to be complete and this report is not, and should not be construed as an offer or solicitation of an offer, to buy or sell any commodity or other financial instruments. GFSL has not taken any steps to ensure that the commodity/(ies) referred to in this report are suitable for any particular investor. This Report is not to be relied upon in substitution for the exercise of independent judgment. Opinions or estimates expressed are current opinions as of the original publication date appearing on this Report and the information, including the opinions and estimates contained herein, are subject to change without notice. GFSL is under no duty to update this report from time to time.

Registration granted by SEBI, membership of BASL (in case of IAs) and certification from NISM in no way guarantee performance of the intermediary or provide any assurance of returns to investors.

RISK DISCLOSURE

Geojit Financial Services Limited and/or its Affiliates and its officers, directors and employees including the analyst/ authors shall not be in any way be responsible for any loss or damage that may arise to any person from any inadvertent error in the information contained in this report. Investors may lose his/her entire investment under certain market conditions so before acting on any advice or recommendation in these material, investors should consider whether it is suitable for their particular circumstances and, if necessary, seek professional advice. This report does not take into account the specific investment objectives, financial situation/circumstances and the particular needs of any specific person who may receive this document. The user assumes the entire risk of any use made of this information. Each recipient of this report should make such investigation as it deems necessary to arrive at an independent evaluation of an investment in the Commodity/(ies) referred to in this report (including the merits and risks involved). The price, volume and income of the investments referred to in this report may fluctuate and investors may realize losses that may exceed their original capital.

The investments or services contained or referred to in this report may not be suitable for all equally and it is recommended that an independent investment advisor be consulted. In addition, nothing in this report constitutes investment, legal, accounting or tax advice or a representation that any investment or strategy is suitable or appropriate to individual circumstances or otherwise constitutes a personal recommendation of GFSL.



REGULATORY DISCLOSURES:

Geojit Financial Services Limited's Associates consists of companies such as Geojit Technologies Private Limited (GTPL-Software Solutions provider), Geojit Credits Private Limited (GCPL-NBFC Services provider). In the context of the SEBI Regulations on Research Analysts (2014), Geojit Financial Services Limited affirms that we are a SEBI registered Research Entity and we issue research reports /research analysis etc that are prepared by our Research Analysts. We also affirm and undertake that no disciplinary action has been taken against us or our Analysts in connection with our business activities.

In compliance with the above mentioned SEBI Regulations, the following additional disclosures are also provided which may be considered by the reader before making an investment decision:

1. Disclosures regarding Ownership:

GFSL confirms that:

It/its associates have no financial interest or any other material conflict in relation to the subject Commodity futures covered herein at the time of publication of this report.

Further, the Research Analyst confirms that:

He, his associates and his relatives have no financial interest in the subject Commodity futures covered herein, and they have no other material conflict in the subject Commodity at the time of publication of this report.

2. Disclosures regarding Compensation:

During the past 12 months, GFSL or its Associates have not received any compensation or other benefits from any entity/third party in connection with the Commodity futures mentioned in this report.

3. Disclosure regarding the Research Analyst's connection with the Commodity futures:

It is affirmed that I, Anu V Pai, employed as Research Analyst by GFSL and engaged in the preparation of this report have no substantial ownership or financial interest over any Commodity futures mentioned in the report.

4. Disclosure regarding Market Making activity:

Neither GFSL nor its Research Analysts have engaged in market making activities for the subject Commodity futures. Copyright in this report vests exclusively with GFSL

In case you have any grievance, please contact the below mentioned:

Compliance Officer

Ms. Indu K.

Geojit Financial Services Limited, 34/659 P, Civil Lane Road, Padivattom, Kochi - 682024

Tele: 0484 -2901367

Email: compliance@geojit.com

Grievance Officer

Mr Nitin K

Geojit Financial Services Limited, 34/659 P, Civil Lane Road, Padivattom, Kochi - 682024

Tele: 0484-2901363

Email: grievances@geojit.com

STANDARD WARNING

Investment in securities market are subject to market risks. Read all the related documents carefully before investing.



